

PRICE LIST JULY 2024

AGRICULTURAL | TROUGHS | CARTAGE | LIQUID FERTILISER | MIXING | FIREGUARD® | DIESEL | RESIDENTIAL







Water Storage Tanks AGRICULTURAL RANGE

Our agricultural water storage tanks have the great advantage of being strong, durable and lightweight, making them versatile and even relocatable if required.

A great choice for storing stock, spray, household water, as well as bore water with elevated salt or iron content. Standard fittings are installed into your tank at the time of delivery, to best suit your needs.

THE RANGE







COLOURS AVAILABLE: Indication only. Colours may vary with the printing process. More colours available, see back of brochure.





DIMENSIONS & COST

Product Code	Litres	Gallons	Diameter	Inlet Height	Apex Height	Price		
WCP4500R	4,500L	1,000 gal.	1.80m	1.89m	2.00m	\$1,375		
WCP5300R	5,300L	1,175 gal.	1.93m	2.07m	2.07m	\$1,595		
WCP9000R	9,000L	2,000 gal.	2.35m	2.19m	2.30m	\$2,233		
WCP10000R	10,000L	2,200 gal.	2.35m	2.53m	2.64m	\$2,662		
WCP14000R	14,000L	3,100 gal.	2.85m	2.34m	2.45m	\$2,871		
WCP23000R	23,000L	5,100 gal.	3.78m	2.33m	2.45m	\$3,850		
WCP25000R	25,000L	5,600 gal.	3.78m	2.50m	2.62m	\$3,993		
WCP27500R	27,500L	6,100 gal.	3.78m	2.75m	2.87m	\$4,631		
WCP38000R	38,000L	8,400 gal.	4.30m	3.07m	3.15m	\$7,458		
WCP50000R	50,000L	11,100 gal.	4.60m	3.30m	3.45m	\$9,834		

Fitted out for you at time of delivery"

STANDARD FITTINGS:

- Brass outlet + poly ball valve up to 40mm (1 $^{1}/_{2}$ ") (4,500L - 10,000L)
- Brass outlet + poly ball valve up to 50mm (2") (14,000L - 50,000L)
- 90mm overflow
- Leaf strainer and screw top lid
- Available in a range of colours matched to the Colorbond[©] range

A combo deal is a great way to maximise your water usage versatility

Through linking your tanks, you can increase your water usage options or alternatively by having two tanks in separate locations, you can increase your rainwater harvesting efficiency.

COMBO DEALS

COMBO DEALS						
Product Code	Combos	Price				
WCP23000RCOM	2 x 23,000L (46,000L)	\$7,590				
WCP25000RCOM	2 x 25,000L (50,000L)	\$7,832				
WCP27500RCOM	2 x 27,500L (55,000L)	\$9,152				
WCP38000RCOM	2 x 38,000L (76,000L)	\$14,586				
WCP50000RCOM	2 x 50,000L (100,000L)	\$19,338				



CUSTOM TANKS

configured to your specific requirements are available, speak to our Technical Division on (08) 9456 5888

INSTALLATION

Scan our QR code for installation of rural tanks guidelines



SEE PAGE 5 FOR RANGE OF ACCESSORIES







Water Storage Tanks AGRICULTURAL RANGE

EXTRA FITTINGS & ACCESSORIES

TRANSFER / PRESSURE / FIRE FIGHTING PUMPS







DAVEY HS SERIES Transfer Pump



Davey 5155HV Fire Pump



DAVEY HP 65-06T Pressure Pump



DAVEY FIREFIGHTER PUMP Twin Impeller 5255h



DAVEY YANMAR L70N



DAVEY 3" BSP



WE HAVE A RANGE OF DAVEY **SUBMERSIBLE PUMPS** AVAILABLE

OUTLETS & BALL VALVES

Our outlets & ball valves are Watermarked certified, meaning that each material & product has been rigorously tested and evaluated and certified by a WaterMark Conformity Assessment Body.





(N) Nickle plated Brass



(P) Polyethylene

Size	Product Code	Brass Outlets	Product Code	Ball Valves
25mm (1")	WCP25BO	\$22	WCP25BV	\$22 (N)
32mm (1 ^{1/4} ")	WCP32BO	\$33	WCP32BV	\$33 (N)
40mm (1 ^{1/2} ")	WCP40BO	\$44	WCP40BV	\$44 (P)
50mm (2")	WCP50BO	\$55	WCP50BV	\$66 (P)
80mm (3")*	WCP80BO	\$176	WCP80BV	\$198 (N)

^{*80}mm (3") is Poly welded in.

LEVEL GAUGES

Gauges	Product Code	Price
Express Tank Gauge	WCPETG	\$132
Guided Tank Gauge	WCPGTG	\$275
Hansen Level Alert	WCPHLA	\$286

Tank gauge, supplied only

FLEXIBLE COUPLINGS

Recommended to avoid any loading on the wall/s of storage tanks.



Size	Product Code	Price
40mm (1 ¹ / ₂ ")	WCPFLX40X500	\$110
50mm (2")	WCPFLX50X500	\$132
80mm (3")	WCPFLX80X500	\$242

IF YOU REQUIRE A PARTICULAR FITTING NOT SHOWN, PLEASE CONTACT US ON (08) 9456 5888



Agricultural Range FREE DELIVERY

within 800kms of Perth

Our logistics and transport team make sure you tank is delivered safely and on time.

Using our large fleet of trucks, that are equipped with purpose-built trays and low-profile trailers for safe and efficient transport to site. Our fleet of trucks are dispatched throughout the state each week, ensuring a prompt delivery of your tank. And because of our large fleet size, we can offer you the flexibility of a quick order turn-around if required.

As part of our delivery service, our transport team members will install the tanks standard fittings for you on site. From our factory to your door, in the hands of West Coast Poly's professional logistics team & delivery drivers, you can be sure of an smooth delivery and fit-out of your tanks.

If you have any variations or special requirements when it comes to your delivery, discuss it with our team at the time of quotation or order.







FRE GUARD COMPACT FIRE FIGHTING UNITS

66 Compact design fits easily onto ute tray backs, trucks or trailers"

Your first line of fire defence. Our most compact and versatile units, feature a slip-on skid frame for easy deployment and removal from your ute, truck or trailer.

Expertly engineered by our team this all-in-one unit, comes complete with a fast release and high output hose reel. Paired with a reliable Davey pump and Honda engine, attached to a galvanised skid frame.

FIREGUARD® COMPACT FIRE FIGHTING UNITS (total dimensions, tank & skid frame)

Product Code	Volume	Width (skid frame)	Length (skid frame)	Height	Price
WCP600FF	600L	1.50m	1.20m	1.115m	\$6,094
WCP800FF	800L	1.50m	1.20m	1.160m	\$6,292
WCP1000FF	1,000L	1.50m	1.20m	1.335m	\$6,490

PRICES INCLUDE: All in one unit, complete with galvanised skid, hose reel, and pump. Full details in standard fittings below.

STANDARD FITTINGS INCLUDE

- 40mm camlock quick connection fittings
- Hinged screw top lid
- Hot dipped galvanised skid with front & side fork tine lifting and tie down points
- Cast aluminium hose reel, fast winding with a reel lock and easy guide rails
- 30m x 25mm hose with adjustable flow nozzle
- 6m suction hose with foot valve for fast and efficient selffilling capability
- Davey 5155HV fire pump with a 5.5hp HondaGX160 engine
- Level site tube indicator

ADDITIONAL ACCESSORIES



Individual Hose Reel - \$990



Individual Hose Reel with 1"fire hose and nozzle -\$1,276



Davey Firefighter Pump Twin Impeller 5265HV - \$341



FIRE GUARD SKID MOUNTED FIRE RESPONDERS

Engineered for optimal performance and rapid response, the low-profile design ensures even weight distribution for safe and easy transport.

With user-friendly features and a low-profile design, these units fit neatly on tray-back utes or flatbed trucks. The heavy-duty galvanized steel sled securely bolts the tank, pump, and hose reel for balanced spacing and easy access during critical moments.

FIREGUARD® SKID MOUNTED FIRE RESPONDERS (total dimensions, tank & skid frame)

Product Code	Volume	Width (skid frame) <i>APPROXIMATE</i>	Length (skid frame) <i>APPROXIMATE</i>	Height	Price
WCP600FR	600L	1.50m	1.8m	0.71m	\$6,083
WCP800FR	800L	1.50m	1.8m	0.86m	\$6,292
WCP1000FR	1,000L	1.50m	1.8m	1.06m	\$6,490
WCP1500FR	1,500L	2.0m	2.0m	1.01m	\$7,964
WCP2000FR	2,000L	2.0m	2.0m	1.22m	\$8,316
WCP3000FR	3,000L	2.0m	2.0m	1.27m	\$9,408

PRICES INCLUDE: All in one unit, complete with galvanised skid, hose reel, and pump. Full details in standard fittings below.

STANDARD COLOURS

NATURAL

WHITE

YELLOW

RED

More colours available on upon request.

STANDARD FITTINGS INCLUDE

- Davey 5155HV Fire Pump with a 5.5hp Honda GX160 engine
- Cast aluminium hose reel, fast winding with a reel lock & easy guide rails
- 30m x 25mm hose with adjustable flow nozzle
- 40mm or 50mm camlock quick connection fittings
- Sight level indicator
- 6m suction hose with a foot valve for fast and efficient self-filling capability
- Hinged screw top lid
- Hot dipped galvanised skid with tie down points

ADDITIONAL ACCESSORIES

- · Custom skid frames can be made upon request
- Option to upgrade to a twin impeller or diesel unit



BAFFLE BALLS

Supply only (unassembled) - \$9.57 (each)

Assembled & Installed - \$12.65 (each)

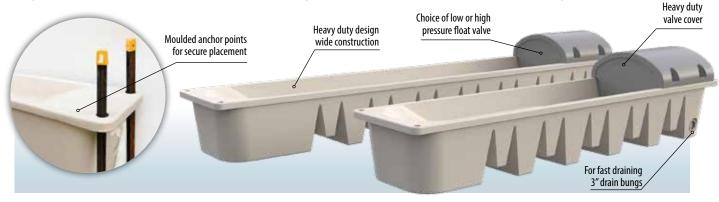




For Life on the Land WATER TROUGHS

West Coast Poly's stock troughs offer the highest levels of practicality and reliability


With high volume capability, our troughs are constructed using Linear Medium Density Polyethylene. Making them tough, durable with high levels of impact resistance, while still being suitable for all water types. Thanks to their clever design, our troughs are easy to maintain and clean, with robust protected fittings so even the most curious livestock can't damage them.



RECTANGULAR SUPA TROUGH

Product Code	Volume	Width	Length	Wall Height	Price
WCP550ST	550L	0.80m	3.40m	0.50m	\$1,562
WCP800ST	800L	0.80m	4.60m	0.50m	\$1,793

INCLUDES: Float valve - standard 11/2" (40mm) Poly (2" at additional cost), hold down restraint points both ends, heavy duty float valve cover, fully draining with internal sump and 3" drain bung, easy clean sweep out end.



RECTANGULAR LONG TROUGH

roduct Code	Volume	Width	Length	Wall Height	Price
WCP170LT	170L	0.42m	3.20m	0.40m	\$957
WCP300LT	300L	0.42m	4.60m	0.40m	\$1,144

INCLUDES: High flow float valve - standard 1 (25mm) Poly $(1^{1}/4^{\prime\prime}, 1^{1}/2^{\prime\prime})$ or 2" at additional cost), hold down restraint points both ends, heavy duty float valve cover, fully draining with internal sump and 2" drain bung, easy clean sweep out end.

66 Experience the best in strength & durability with our round trough

HEAVY DUTY	Product Code	Volume	Diameter	Wall Height	Price
ROUND TROUGH	WCP1200RT	1,200L	1.60m	0.60m	\$847

Trough comes complete with tamper resistant float valve & 50mm drain bung. Available in Beige only.





fill inlet & larger float valves available at additional cost)

TANK AND DONUT TROUGH

4,500L

330L

2.50m

2.00m

0.325m

\$2,926

 $(1^{1}/2^{\prime\prime})$ brass inlet with 1" (25mm) float valve. (Bottom

Product Code

WCP330DT

WCP420DT

9,000L

420L

3.05m

2.30m

0.325m

\$3,773

Product Code Volume

Drinking Vol.

Diameter

Height

Trough Width

Price

DONUT

TROUGH

For easy connection & separation flexible coupling with camlock connection

3.05m

Trough Width Price Volume Diameter Height 330L 2.50m 0.35m 0.325m \$1,639

0.325m

0.35m

INCLUDES: Removable float valve cover, 40mm drain bung and 40mm (1¹/₂") flexible camlock connection

High volume, low pressure FLOAT VALVE for steady water flow



420L

\$1,980

STANDARD COLOURS

MIST GREEN

More colours available on request, see back of brochure



WATER STORAGE

ADVANCED MANUFACTURING TECHNOLOGY



Suitable for Water & Liquid Fertiliser LIQUID CARTAGE TANKS

WATER CARTAGE TANKS

When time efficiency matters, our new range of liquid cartage tanks can help make you more productive.

With a range of 600 -17,000 litres, like all of West Coast Poly's products our cartage tanks are designed to be lightweight yet strong & durable for our WA conditions. With large outlets for faster liquid flow, our range of cartage tanks make water transport a breeze.

CARTAGE TANKS - ORIGINAL RANGE

Product Code	Volume	Width	Length	Height	Water
WCP3500WC	3,500L	1.82m	2.37m	1.25m	\$3,674
WCP5400WC	5,400L	1.80m	3.22m	1.33m	\$4,752

CARTAGE TANKS

Product Code	Volume	Width	Length	Height	Water
WCP600WC	600L	1.13m	1.23m	0.71m	\$1,045
WCP800WC	800L	1.13m	1.23m	0.86m	\$1,298
WCP1000WC	1,000L	1.13m	1.23m	1.06m	\$1,507
WCP1500WC	1,500L	1.37m	1.73m	1.01m	\$2,079
WCP2000WC	2,000L	1.37m	1.73m	1.22m	\$2,684
WCP3000WC	3,000L	1.63m	2.33m	1.27m	\$3,795
WCP5000WC	5,000L	1.83m	2.58m	1.57m	\$5,313
WCP7000WC	7,000L	2.13m	3.33m	1.53m	\$7,205
WCP8500WC	8,500L	2.13m	3.33m	1.77m	\$8,415
WCP10500WC	10,500L	2.13m	3.83m	1.84m	\$10,186
WCP13000WC	13,000L	2.30m	4.43m	1.82m	\$13,134
WCP15000WC	15,000L	2.30m	4.43m	2.10m	\$14,949
WCP17000WC	17,000L	2.30m	4.43m	2.37m	\$16,500

STANDARD FITTINGS INCLUDE

WATER CARTAGE TANKS - Available in White or Natural (translucent):

600 - 2,000L: Poly outlet up to 50mm (2") with brass ball isolation valve, camlock & cap. Calibrated sight tube, solid stainless steel mounting pins, atmospheric vent and 350mm hinged polypropylene inspection hatch.

3,000 - 7,000L: Poly outlet up to 50mm (2") with brass ball isolation valve, camlock & cap. Inlet with camlock if required. Calibrated Sight tube with isolation valve, solid stainless steel mounting pins, 2 way atmospheric vent and 450mm polypropylene hinged inspection hatch.

8,500 - 17,000L: 1 x Brass outlet up to 80mm (3") with brass ball isolation valve, camlock and cap. Inlet with camlock if required. Calibrated Sight tube with isolation valve, solid stainless steel mounting pins, 2 way atmospheric vent and 450mm polypropylene hinged inspection hatch.









Ranging from 600-17,000 litres, with the largest in the range able to fill up a 5000L sprayer 3.5 times, the equivalent to tripling your sprayer capacity. Constructed using a Linear Medium Density Polyethylene (LMDPE) and quality stainless steel fittings that provide outstanding chemical compatibility, corrosion resistance and faster liquid transfer, saving precious time during your busy periods.

CARTAGE TANKS - ORIGINAL RANGE

Product Code	Volume	Width	Length	Height	Liquid Fertiliser
WCP3500FC	3,500L	1.82m	2.37m	1.25m	\$4,158
WCP5400FC	5,400L	1.80m	3.22m	1.33m	\$6,061

CARTAGE TANKS

Product Code	Volume	Width	Length	Height	Liquid Fertiliser
WCP2000FC	2,000L	1.37m	1.73m	1.22m	\$3,113
WCP3000FC	3,000L	1.63m	2.33m	1.27m	\$4,422
WCP5000FC	5,000L	1.83m	2.58m	1.57m	\$6,347
WCP7000FC	7,000L	2.13m	3.33m	1.53m	\$8,789
WCP8500FC	8,500L	2.13m	3.33m	1.77m	\$9,757
WCP10500FC	10,500L	2.13m	3.83m	1.84m	\$12,012
WCP13000FC	13,000L	2.30m	4.43m	1.82m	\$14,960
WCP15000FC	15,000L	2.30m	4.43m	2.10m	\$16,830
WCP17000FC	17,000L	2.30m	4.43m	2.37m	\$18,227

^{*}Sizes 600L - 1,500L available upon request.

STANDARD FITTINGS INCLUDE

LIQUID FERTILISER CARTAGE TANKS - Available in White or Natural (translucent):

2,000L: Poly outlet up to 50mm (2") with stainless steel ball isolation valve, camlock & cap. Calibrated sight tube, solid stainless steel mounting pins, atmospheric vent and 350mm polypropylene hinged inspection hatch.

3,000 - 7,000L: Poly outlet up to 50mm (2") with stainless steel ball isolation valve, camlock & dust cap. Inlet with camlock if required. Calibrated sight tube with isolation valve, solid stainless steel mounting pins, 2 way atmospheric vent and 400mm stainless steel hinged inspection hatch.

8,500 - **17,000L:** Poly outlet up to 80mm (3") with stainless steel ball isolation valve, camlock & dust cap. Inlet with camlock if required. Calibration sight tube with isolation valve, solid stainless steel mounting pins, 2 way atmospheric vent, 400mm stainless steel hinged inspection hatch.




















Suitable For Water & Liquid Fertiliser LIQUID CARTAGE TANKS

EXTRA FITTINGS & ACCESSORIES

CARTAGE TANKS OPTIONAL EXTRAS:

- Stainless steel ladder for tank sizes 8,500L-17,000L at additional cost - \$825
- 600mm poly inspection hatch (7,000L-17,000L) \$198
- 600mm stainless steel inspection hatch (7,000L-17,000L)
- \$1,650

- Skid Frames SEE PAGE 14
- 4" outlets or larger flanged style available on request







BAFFLE BALLS - 355mm CLIP LOCK

Designed for the safer transportation of liquid, our baffle balls reduce liquid surge within the tank when cornering and braking. This improves the safety and stability of your vehicle.

Product Code	Baffle Balls	Unit Price
WCPBAFF	Supply Only - unassembled (1ball per 40L)	\$9.57
WCPBAFFTP	Assembled & Installed in Tank (1 ball per 40L)	\$12.65

^{*}Recommend filling 100% of the tank.



WHY OUR BAFFLE BALLS?

- Vehicle stability and hazard mitigation
- Reduction in maintenance costs
- Food grade polypropylene
- Virtual Volume (1% actual volume)
- 6 securing clips means these don't come apart like many other baffle balls
- Our baffle ball occupies less then 1% of total tank volume






Cartage Tanks **SKID FRAMES**

SKID FRAMES - CARTAGE TANKS

Our skid frames are designed & made in house at our modern Canning Vale facility & are commercial heavy duty grade. The West Coast Poly skid frames are HDG (Hot Dipped Galvanised) for high durability. With usability in mind we designed our skid frames with multi sided fork tine lifting points giving you maximum versatility and mobility for your cartage tanks.

We can customise our skid frames to suit whatever needs you require, simply contact our friendly sales team.



RANGE AND DIMENSIONS - Hot dipped Galvanised

Product Code	Volume	Width	Length	Price
WCP600SF	600L	1.13m	1.23m	\$2,607
WCP800SF	800L	1.13m	1.23m	\$2,607
WCP1000SF	1,000L	1.13m	1.23m	\$2,607
WCP1500SF	1,500L	1.37m	1.73m	\$4,378
WCP2000SF	2,000L	1.37m	1.73m	\$4,378
WCP3000SF	3,000L	1.63m	2.33m	\$6,820
WCP5000SF	5,000L	1.83m	2.58m	\$7,282

Product Code	Volume	Width	Length	Price
WCP7000SF	7,000L	2.13m	3.33m	\$9,482
WCP8000SF	8,500L	2.13m	3.33m	\$9,482
WCP10500SF	10,500L	2.13m	3.83m	\$10,032
WCP13000SF	13,000L	2.43m	4.53m	\$10,978
WCP15000SF	15,000L	2.43m	4.53m	\$10,978
WCP17000SF	17,000L	2.43m	4.53m	\$10,978

FOR MORE INFORMATION, CALL OUR SALES TEAM ON (08) 9456 5888



Secure Storage LIQUID FERTILISER

Secure Liquid Fertiliser Storage, so you can focus on the seasons ahead.

Expertly designed these tanks are fully engineer FEA certified, single piece roto-moulded construction for unmatched strength & durability. With a range of clever features and backed by a 15 year guarantee, West Coast Poly has your agricultural liquid fertiliser storage covered, so you can get on with farming.

Product Code	Volume	Volume (Tonne)	Diameter	Apex Height	Price
WCP25000LF	25,000L	33	3.78m	2.60m	\$7,436
WCP50000LF	50,000L	66	4.60m	3.45m	\$13,860



STANDARD FITTINGS INCLUDE

- 3" (80mm) HDPE poly infill line with stainless steel non return valve, camlock and dust cap and 13mm drain valve
- 2" (50mm) or 3" (80mm) suction outlet
- Stainless steel isolation ball valve with camlock connection & dust cap
- Screwed inspection hatch
- Guided Tank Gauge tank mounted mechanical level gauge
- 4 tie down points
- · FEA engineering certified



Fast Batch Turnover FERTILISER MIXING TANKS

Giving you on-site mixing capabilities for agricultural fertiliser mixing, while also providing the flexibility to tailor specific formulas that suit your application needs.

The West Coast Poly mechanical/electric mixer compromises of a vertical prop shaft with a roof mounted electric motor & gear box, driving a stainless steel prop shaft, designed specifically for your process application.

With our vast tank manufacturing experience, our mechanical mixer engineering team, have a mixer tank solution for your needs. Whether it be low level, high velocity or process stirring, fully draining floors, a tank can be made to your requirements.



Product Code	Volume	Height	Diameter	Mixing Volume (Suggested Batch Vol.)	Price
WCP5000MX	5,000L	1.30m	2.35m	4,000L	\$13,706
WCP9000MX	9,000L	1.50m	2.85m	8,000L	\$14,960
WCP14000MX	14,000L	2.20m	2.85m	12,000L	\$15,312
WCP25000MX	25,000L*	2.60m	3.78m	22,000L	\$21,186
WCP38000MX	38,000L*	3.15m	4.30m	35,000L	\$30,008
WCP50000MX	50,000L*	3.45m	4.60m	47,000L	\$34,012

Pricing represents 240v units -415v available on request.

STANDARD FITTINGS INCLUDE

- 240v single batch mixers
- 5,000L to 14,000L: 50mm (2") poly outlet + ball valve
- 25,000L to 50,000L: 80mm (3") poly outlet + stainless steel ball valve.
- Hinged PE loading hatch

ADDITIONAL OPTIONS

· Low level/variable batch mixers

415v mixers

- Internal baffles
- Flanged fittings
- Fully draining floor
- Level indicator
- OTHER TANK SIZES **ON REQUEST**

APPLICATIONS

- Chemical applications
- Fertigation
- Individual recipes combinations
- · Broadacre/Viticulture/ Horticulture

BENEFITS

- · High agitation rate for rapid batch turnaround
- Aggressive floor scouring to prevent sediment
- Versatility to produce specific fertiliser/chemical recipes
- *Additional oversize delivery charge P.O.A. 38,000L and 50,000L require mixer to be installed on-site, extra cost involved depending on delivery destination.



Storage and Cartage DIESEL TANKS

DIESEL STORAGE TANKS

Built tough for secure on-farm diesel storage and efficient diesel handling.

West Coast Poly Diesel Storage Tanks are expertly designed with a suite of clever features. Acting like a suit of armour for your diesel, they protect against contamination and ingress, while enabling faster, more efficient handling. West Coast Poly has your on-farm diesel storage needs covered, so you can focus on farming.

DIESEL STORAGE TANKS + ITALIAN MADE PIUSI PUMP KIT

5,000L	WITH PUMP	NO PUMP
Product Code	WCP5000DSP	WCP5000DS
Diameter	1.93m	1.93m
Apex Height	2.07m	2.07m
Price	\$9,790	\$4,983

10,000L	WITH PUMP	NO PUMP
Product Code	WCP10000DSP	WCP10000DS
Diameter	2.35m	2.35m
Apex Height	2.64m	2.64m
Price	\$10,846	\$6,248



STANDARD FITTINGS INCLUDE

TANKS INCLUDE:

- 50mm (2") fill line
- · 40mm lockable drain valve
- Fully sealed roof to prevent water ingress
- Volume level sight tube + isolation valve
- 80mm (3") overflow port with ingress protection and vermin proof screen
- Earth/Ground cable
- Twin vent diesel breather

OTHER SIZES AVAILABLE ON REQUEST

WITH PUMP:

- 12v or 240v Italian made PIUSI Diesel pump kit
- · Flow meter sealed within steel cabinet
- Earth/Ground cable
- Flow rates of 80L/min for the 12v and 90L/ min for the 240v
- Protective water filter
- Auto shut off nozzle
- Diesel grade delivery hose 12v = 4m hose & 240v = 7.5m hose

STANDARD FOR THE STORAGE OF **DIESEL FUEL** (AS1940:2017)

West Coast Poly diesel tanks are designed in accordance with AS1940:2017 storage and handling of combustible liquids.

Tank installation including bund requirements are the responsibility of the user & should be as per required in accordance with AS1940:2017.



DIESEL CARTAGE TANKS

A hard-wearing work horse to transport your diesel safely and efficiently.

No matter if you're seeding, spraying or harvesting our Diesel Cartage Tanks will help keep your operation moving forward. Thanks to their meticulous design & our cutting edge Roto-Moulding technology, our Diesel Cartages Tanks are built tough, yet remain lightweight, for efficient diesel transport.

DIESEL CARTAGE TANKS

Product Code	Volume	Width	Length	Height	Price
WCP600DC	600L	1.13m	1.23m	0.71m	\$1,210
WCP800DC	800L	1.13m	1.23m	0.86m	\$1,573
WCP1000DC	1,000L	1.13m	1.23m	1.06m	\$1,760
WCP1500DC	1,500L	1.37m	1.73m	1.01m	\$2,332
WCP2000DC	2,000L	1.37m	1.73m	1.22m	\$3,069
WCP3000DC	3,000L	1.63m	2.33m	1.27m	\$4,345
WCP5000DC	5,000L	1.83m	2.58m	1.57m	\$6,248
WCP7000DC	7,000L	2.13m	3.33m	1.53m	\$8,173
WCP8500DC	8,500L	2.13m	3.33m	1.77m	\$9,449
WCP10500DC	10,500L	2.13m	3.83m	1.84m	\$11,550

STANDARD FITTINGS INCLUDE

- Anti foaming filling point 50mm (2") Twin vent diesel breather Lockable ball valve 40mm (1 1/2")
- Lockable calibrated site tube Stainless steel mounting pins Poly sealed lid

PUMP KITS AND SKID FRAMES AVAILABLE











Secure Storage ADBLUE STORAGE TANK

West Coast Poly's AdBlue tanks are expertly designed to give you total peace of mind, knowing that your AdBlue is stored securely.

Their heavy duty and single piece roto-moulded construction gives these tanks unmatched strength and durability. While also coming with a Piusi pump kit as standard, to give you easy access to your AdBlue on-site.

For a complete AdBlue storage solution that meets the needs of your modern high performance diesel engines, it has to be West Coast Poly.

ADBLUE STORAGE TANKS + ITALIAN MADE PIUSI PUMP KIT

Product	Code	Volume	Diameter	Apex Height	Price
WCP100	000AS	10,000L	2.35m	2.64m	\$12,210
WCP50	00AS	5,000L	1.93m	2.07m	\$10,032

OTHER SIZES AVAILABLE ON REQUEST



STANDARD FITTINGS INCLUDE

- 12v or 240v PIUSI AdBlue pump kit with flow meter sealed within steel cabinet
- · Flow rate of 35L/min
- 5m delivery hose plus auto shut off nozzle
- 2" fill line


- 40mm lockable drain valve
- · Lockable calibrated site tube
- 3" overflow port with ingress protection and vermin proof
- Fully sealed roof to prevent water ingress





MAMINUM STRENGTH MAMINUM DURABILITY

COMMERCIAL & INDUSTRIAL TANKS



West Coast Poly's commitment to excellence in manufacturing produces the highest quality polyethylene tanks, suitable for a wide range of industrial and mining applications.

PORTABLE | WATER | CYCLONIC | CARTAGE | DIESEL | MIXING | INSULATED | CUSTOM TANKS

westcoastpoly.com.au



Water Storage Tanks RESIDENTIAL RANGE

We offer a range of domestic rainwater tanks to suit the suburban environment.



Our tanks are fully certified and manufactured for the household blocks where space is limited. Slimline tanks that fit neatly under the eaves and traditional round tanks make up the residential range.

The rainwater tanks are available in a range of sizes, styles and colours. You are sure to find the perfect tank for your requirements to complement the surrounding environment of your home.

RESIDENTIAL TANKS BENEFITS:

- Space saving designs
- · Can be placed directly onto pavers
- Reinforced band allows tap placement for easy access
- Easy to relocate
- Manufactured locally in Western Australia with a 10 year guarantee
- Variety of colours, UV resistant

WE MAKE IT EASY TO START COLLECTING RAINWATER



INSTALLATION



Scan me

Scan our QR code for installation of residential tank guidelines

DELIVERY



PLEASE NOTE: A delivery charge of \$110 applies to all Residential Tanks (320L - 4,500L Mega Slim), delivered direct to customers within 800kms of the Canning Vale factory.

*The 4,500L Mega Slim tank is curbside delivery only.

66 Utilise collected rainwater for your washing machine, toilets or water thirsty gardens"







COLOURS AVAILABLE: Indication only. Colours may vary with the printing process. More colours available, see back of brochure.





Red



























ROUND TANKS

Name/Size	Product Code	Diameter	Wall Height	Height/Inlet	Price
320L Mini	WCP320R	0.58m	1.19m	1.26m	\$495
550L Tall	WCP550R	0.62m	1.95m	2.0m	\$572
720L Courtyard	WCP720R	0.80m	1.50m	1.60m	\$605
1,200L Midi	WCP1200R	1.05m	1.44m	1.54m	\$748
2,500L Suburban	WCP2500R	1.42m	1.62m	1.86m	\$1,023
3,700L Backyard	WCP3700R	1.65m	1.75m	2.0m	\$1,243

SLIMLINE TANKS

Name/Size	Product Code	Height/Inlet	Width	Length	Price
Slimline 1,500L	WCP1500SL	1.86m	0.80m	1.40m	\$1,012
Space Saver 2,500L	WCP2500SL	2.08m	0.715m	2.35m	\$1,562
Terrace 3,000L	WCP3000SL	1.99m	0.80m	2.52m	\$1,705
4,500L Mega Slim	WCP4500SL	2.00m	0.98m	3.08m	\$2,244

YOUR TANK COMES INSTALLED WITH STANDARD FITTINGS:



DRAIN BUNG



MESH LEAF STRAINER



SCREW TOP LID



LEVER ACTION TAP



BUG PROOF OVERFLOW PORT



Available now 4,500L MEGA SLIM



Slimline tanks: 1,500L, 2,500L, 3,000L







ADVANCED MANUFACTURING TECHNOLOGY





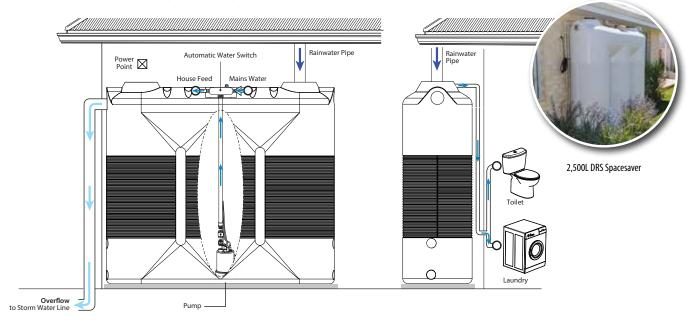


AUTO RAINWATER HARVESTING SYSTEM

All In One Automatic Rainwater Harvesting Systems.

An all-in-one system where technology does the work for you when it comes to collecting & utilising your rainwater for in house reuse.

If your rainwater tank is running low, the roof mounted controller automatically switches the water flowing to the house from the tank to water directly from the water mains. Switching back to rainwater automatically once your tank's water is replenished. It will always use rainwater first and you will always have an uninterrupted water flow to your home.



AUTO RAINWATER HARVESTING SYSTEM INCLUDES:



ROOF MOUNTED AUTO WATER SWITCH CONTROLLER



DIVERTRON 1200 SUBMERSIBLE PUMP



BUG PROOF OVERFLOW PORT



MESH **LEAF STRAINER**



LEVER **ACTION TAP**



SCREW TOP LID

AUTO RAINWATER HARVESTING SYSTEM + ROUND TANK

Volume	Product Code	Diameter	Wall Height	Height/Inlet	Price
2,500 - DRS Round	WCP2500RDRS	1.42m	1.62m	1.86m	\$2,585

AUTO RAINWATER HARVESTING SYSTEM + SLIMLINE TANK

Volume	Product Code	Height/Inlet	Width	Length	Price
1,500L - DRS Slimline	WCP1500SDRS	1.86m	0.80m	1.40m	\$2,552
2,500L - DRS Spacesaver	WCP2500SDRS	2.08m	0.715m	2.35m	\$3,102
3,000L - DRS Terrace	WCP3000SDRS	1.99m	0.80m	2.52m	\$3,355
4,500L - DRS Mega Slim	WCP4500SDRS	2.00m	0.98m	3.08m	\$3,960

Other tank sizes are available on request. Installation is an additional cost. A delivery charge of \$110 applies to all Residential Tanks (320L - 4,500L Mega Slim) within 800kms of the Canning Vale factory. *The 4,500L Mega Slimline tank is curbside delivery only.



INSTALL PACKAGE + SYSTEM UPGRADE - \$1,099 (excludes tank price, Perth metro only) Upgrade Your Rainwater Quality - We'll Handle the Installation

Includes: Free Delivery, Installation, First Flush Diverter, Leaf Eater Advanced



EXTRA FITTINGS & ACCESSORIES

Build the ideal water tank solution package for your home with our range of quality accessories.

Make sure you make the most of your new water tank and deliver a high volume of quality water into your home.

We have categorised our range of residential tank accessories in 5 easy steps to help you design the perfect water tank solution for your home.

1. COLLECT AND PROTECT YOUR RAIN WATER

Keep debris out of your rain harvesting system so it stays clean



LEAF EATER ADVANCED - \$66

Easily mounted, it prevents leaves entering the catchment pipes with it's fine mesh screen.



TOTAL RAIN - \$165

The ultimate all-in-one rainwater cleaning device, filters leaves and diverts the first flush.

missiene

DAVEY TWIN FILTER HOUSINGS AS10J - \$473

Davey twin filter housing kits are assembled side by side on a stylish bracket for ease of installation.



DAVEY UV WATER DISINFECTION KUV57A - \$2,266

Delivers safe, clean water - using the power of ultra violet light for reliable, effective, chemical-free disinfection.

OTHER FILTRATION SOLUTIONS AVAILABLE UPON REQUEST

2. DIVERT YOUR RAINWATER

Divert contaminated roof run off keeping your tank clean



FIRST FLUSH WATER DIVERTER - \$46.20

Gives your tank the best water by diverting the first flush of rain water from your roof.



FIRST FLUSH CARROT WATER DIVERTER

- \$99

Its unique compact design takes up minimal space & diverts the first flush without the chamber.

5. MONITOR YOUR WATER LEVEL

4. FINAL STAGE FILTRATION

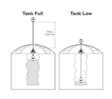
Ensure your water is ready to use through proper filtering

Solutions that allows you to check the water level in your tank at a glance



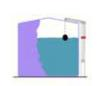
EXPRESS TANK GAUGE - \$132

Accurately shows the level of water on the water tank wall. Great for tanks on stands & residential tanks.



HANSEN LEVEL ALERT - \$286

A maintenance free simple fluid level indicator that can be mounted on tank. Features easy adjust nut & security lock, HiViz Low wind resistant float & stainless steel fastenings.



GUIDED TANK GAUGE - \$276

The Liquidator uses a vertical guide tube. The indicator slides up and down on the outside of the tube while the counterweight is contained in it.

3. WATER MOVEMENT

Make sure your water flows to where you need it too



ONGA JMP100 PUMP - \$671

An economical household pressure system with high performance & reliability.



DAVEY HP65-06T WITH TORRIUM2 - \$1,463Offers perfect water pressure with a small water

Offers perfect water pressure with a small water pump that can fit into a tight spot.



PRODUCT PRICE LIST

Effective July 1st 2024

AGRICULTURAL RANGE

WATER STORAGE TANKS

Product Code	Volume	Price
WCP4500R	4,500L	\$1,375
WCP5300R	5,300L	\$1,595
WCP9000R	9,000L	\$2,233
WCP10000R	10,000L	\$2,662
WCP14000R	14,000L	\$2,871
WCP23000R	23,000L	\$3,850
WCP25000R	25,000L	\$3,993
WCP27500R	27,500L	\$4,631
WCP38000R	38,000L	\$7,458
WCP50000R	50,000L	\$9,834

WATER STORAGE TANKS COMBO RANGE

Product Code	Combos	Price
WCP23000RCOM	2 x 23,000L (46,000L)	\$7,590
WCP25000RCOM	2 x 25,000L (50,000L)	\$7,832
WCP27500RCOM	2 x 27,500L (55,000L)	\$9,152
WCP38000RCOM	2 x 38,000L (76,000L)	\$14,586
WCP50000RCOM	2 x 50,000L (100,000L)	\$19,338

FLEXIBLE COUPLINGS

Product Code	Size	Price
WCPFLX40X500	40mm (1 ¹ / ₂ ")	\$110
WCPFLX50X500	50mm (2")	\$132
WCPFLX80X500	80mm (3")	\$242

BALL VALVES

Product Code	Size	Price
WCP25BV	25mm (1")	\$22
WCP32BV	32mm (1 ^{1/4} ")	\$33
WCP40BV	40mm (1 ^{1/2} ")	\$44
WCP50BV	50mm (2")	\$66
WCP80BV	80mm (3")	\$198

BRASS OUTLETS

Product Code	Size	Price	
WCP25BO	25mm (1")	\$22	
WCP32BO	32mm (1 ^{1/4} ")	\$33	
WCP40BO	40mm (1 ^{1/2} ")	\$44	
WCP50BO	50mm (2")	\$55	
WCP80BO	80mm (3")	\$176	

LEVEL GAUGES

Product Code	Gauges	Price	
WCPETG	Express Tank Gauge	\$132	
WCPHLA	Hansen Level Alert	\$286	
WCPGTG	Guided Tank Gauge	\$275	
Tank gauge, supplied only			

FIRE GUARD - COMPACT FF UNITS

Product Code	Volume	Price
WCP600FF	600L	\$6,094
WCP800FF	800L	\$6,292
WCP1000FF	1,000L	\$6,490

FIRE GUARD SKID MOUNTED FIRE RESPONDERS

Product Code	Volume	Price
WCP600FR	600L	\$6,083
WCP800FR	800L	\$6,292
WCP1000FR	1,000L	\$6,490
WCP1500FR	1,500L	\$7,964
WCP2000FR	2,000L	\$8,316
WCP3000FR	3,000L	\$9,408

FIREGUARD OPTIONAL EXTRAS

Product Code	Gauges	Price
WCPR	Individual Hose Reel	\$990
WCPHR	Individual Hose Reel + 1" Fire Hose & Nozzle	\$1,276

RECTANGULAR SUPA TROUGH

Product Code	Volume	Price
WCP550ST	550L	\$1,562
WCP800ST	800L	\$1,793

RECTANGULAR LONG TROUGH

Product Code	Volume	Price
WCP170LT	170L	\$957
WCP300LT	300L	\$1,144

HEAVY DUTY ROUND TROUGH

Product Code	Volume	Price
WCP1200RT	1,200L	\$847

TANK AND DONUT TROUGH

Product Code	Vol	Drinking Vol	Price
WCP4500TD	4,500L	330L	\$2,926
WCP9000TD	9,000L	420L	\$3,773

DONUT TROUGH

Product Code	Volume	Price
WCP330DT	330L	\$1,639
WCP420DT	420L	\$1,980

CARTAGE TANKS

CARTAGE TANK	S	
Product Code	Volume	Water
WCP600WC	600L	\$1,045
WCP800WC	800L	\$1,298
WCP1000WC	1,000L	\$1,507
WCP1500WC	1,500L	\$2,079
WCP2000WC	2,000L	\$2,684
WCP3000WC	3,000L	\$3,795
WCP5000WC	5,000L	\$5,313
WCP7000WC	7,000L	\$7,205
WCP8500WC	8,500L	\$8,415
WCP10500WC	10,500L	\$10,186
WCP13000WC	13,000L	\$13,134
WCP15000WC	15,000L	\$14,949
WCP17000WC	17,000L	\$16,500

CARTAGE TANKS - ORIGINAL RANGE

Product Code	Volume	Water
WCP3500WC	3,500L	\$3,674
WCP5400WC	5,400L	\$4,752

CARTAGE TANKS - ORIGINAL RANGE

Product Code	Volume	Liquid Fertiliser
WCP3500FC	3,500L	\$4,158
WCP5400FC	5,400L	\$6,061

CARTAGE TANKS

Product Code	Volume	Liquid Fertiliser
WCP2000FC	2,000L	\$3,113
WCP3000FC	3,000L	\$4,422
WCP5000FC	5,000L	\$6,347
WCP7000FC	7,000L	\$8,789
WCP8500FC	8,500L	\$9,757
WCP10500FC	10,500L	\$12,012
WCP13000FC	13,000L	\$14,960
WCP15000FC	15,000L	\$16,830
WCP17000FC	17,000L	\$18,227

CARTAGE TANKS OPTIONAL EXTRAS

Product Code	Gauges	Price
WCPSSL	SS ladder (8,500L-17,000L)	\$825
WCP600PIH	600mm Poly Inspection hatch (7,000L-17,000L)	\$198
WCP600SIH	600mm SS Inspection hatch (7,000L-17,000L)	\$1,650

BAFFLE BALLS

Product Code	Baffle Balls	Unit Price
WCPBAFF	Supply Only - unassembled (1ball per 40L)	\$9.57
WCPBAFFTP	Assembled & Installed (1ball per 40L)	\$12.65

LIQUID FERTILISER MIXING TANKS

Product Code	Volume	Price
WCP5000MX	5,000L	\$13,706
WCP9000MX	9,000L	\$14,960
WCP14000MX	14,000L	\$15,312
WCP25000MX	25,000L*	\$21,186
WCP38000MX	38,000L*	\$30,008
WCP50000MX	50,000L*	\$34,012

^{*}Additional oversize delivery charge P.O.A.

LIQUID FERTILISER STORAGE TANKS

Product Code	Volume	Price
WCP25000LF	25,000L (33T)	\$7,436
WCP50000LF	50,000L (66T)	\$13,860

DIESEL STORAGE TANKS + ITALIAN MADE PIUSI PUMP KIT

Product Code	Volume	WITH PUMP
WCP5000DSP	5,000L	\$9,790
WCP10000DSP	10,000L	\$10,846

DIESEL STORAGE TANKS

Product Code	Volume	NO PUMP
WCP5000DS	5,000L	\$4,983
WCP10000DS	10,000L	\$6,248

ADBLUE STORAGE TANK + ITALIAN MADE PIUSI PUMP KIT

Product Code	Volume	WITH PUMP	
WCP10000AS	10,000L	\$12,210	
WCP5000AS	5,000L	\$10,032	

DIESEL CARTAGE TANKS

DIESEE CHITICOL IMITALS		
Product Code	Volume	Price
WCP600DC	600L	\$1,210
WCP800DC	800L	\$1,573
WCP1000DC	1,000L	\$1,760
WCP1500DC	1,500L	\$2,332
WCP2000DC	2,000L	\$3,069
WCP3000DC	3,000L	\$4,345
WCP5000DC	5,000L	\$6,248
WCP7000DC	7,000L	\$8,173
WCP8500DC	8,500L	\$9,449
WCP10500DC	10,500L	\$11,550

SKID FRAMES - Hot Dipped Galvanised

Product Code	Volume	Price
WCP600SF	600L	\$2,607
WCP800SF	800L	\$2,607
WCP1000SF	1,000L	\$2,607
WCP1500SF	1,500L	\$4,378
WCP2000SF	2,000L	\$4,378
WCP3000SF	3,000L	\$6,820
WCP5000SF	5,000L	\$7,282
WCP7000SF	7,000L	\$9,482
WCP8000SF	8,500L	\$9,482
WCP10500SF	10,500L	\$10,032
WCP13000SF	13,000L	\$10,978
WCP15000SF	15,000L	\$10,978
WCP17000SF	17,000L	\$10,978

RESIDENTIAL RANGE **ROUND TANKS**

Product Code	Name/Size	Price
WCP320R	320L Mini	\$495
WCP550R	550L Tall	\$572
WCP720R	720L Courtyard	\$605
WCP1200R	1,200L Midi	\$748
WCP2500R	2,500L Suburban	\$1,023
WCP3700R	3,700L Backyard	\$1,243

SLIMLINE TANKS

Product Code	Name/Size	Price
WCP1500SL	Slimline 1,500L	\$1,012
WCP2500SL	Space Saver 2,500L	\$1,562
WCP3000SL	Terrace 3,000L	\$1,705
WCP4500SL	Mega Slim 4,500L	\$2,244

AUTO RAINWATER HARVESTING SYSTEM AND TANK

Product Code	Name/Size	Price
WCP2500RDRS	2,500 - DRS Round	\$2,585
WCP1500SDRS	1,500L - DRS Slimline	\$2,552
WCP2500SDRS	2,500L - DRS Spacesaver	\$3,102
WCP3000SDRS	3,000L - DRS Terrace	\$3,355
WCP4500SDRS	Mega Slim 4,500L	\$3,960

TANK ACCESSORIES (RESIDENTIAL)		
Product Code	Product	Price
WCPLEA	Leaf Eater Advanced	\$66
WCPTR	Total Rain	\$165
WCPFFWD	First Flush Water Diverter	\$46.20
WCPFFCWD	First Flush Carrot Water Diverter	\$99
WCPOJMMP	Onga JMP 100 Pump	\$671
WCPDTP	Davey HP65-06T + Torrium2	\$1,463
WCPDTFHP	Davey Twin Filter Housing AS10J	\$473
WCPDUVWD	Davey UV Water Disinfection KUV57A	\$2,266
WCPETG	Express Tank Gauge	\$132
WCPHLA	Hansen Level Alert	\$286
WCPGTG	Guided Tank Gauge	\$275



Colour Range

Colours in brackets (colour matching guide): Colourbond® colours

NOTE: Colours shown are an indication only, colour may vary. If colour required not shown, contact us for more options.



Delivery:

Rural Tanks - Free Delivery (within 800kms from Perth*)

Standard fittings are installed on-site to ensure placement is to your requirements. Delivery is efficient with a fast turnaround from order to delivery.

All Residential Tanks (320L - 4,500L SLIMLINE) - DELIVERY FEE \$110

In the Perth metro area urban tanks are delivered directly to residences by courier transport. Regional areas within 800km of Perth are delivered by West Coast Poly's fleet of trucks.

*The 4,500L Mega Slimline tank is curbside delivery only.



VOL. 11/24

in f